



2018 Kona World Championships - GOLD FLEET

Clearwater FL USA





























Results are provisional as of 12:17 on October 31, 2018

Overall

Sailed: 12, Discards: 2, To count: 10, Entries: 49, Scoring system: Appendix A

Rank	Country	SailNo	HelmName	Sail Size	Gender	R1	R2	R3	R4	R5	R6	R7	R8	R9	R10	R11	R12	Total	Nett
1st		3245	ALEXANDER TEMKO	7.8	MALE U18	1.0	3.0	2.0	2.0	1.0	3.0	4.0	(14.0)	2.0	2.0	(25.0)	3.0	62.0	23.0
2nd		3227	BJORN HOLM	8.2	MALE OTHER	4.0	4.0	3.0	1.0	4.0	(50.0 OCS)	1.0	1.0	1.0	(22.0 SCP)	5.0	4.0	100.0	28.0
3rd		3233	NOAH LYONS	8.2	MALE U18	2.0	1.0	1.0	14.0	5.0	1.0	5.0	3.0	(15.0)	(18.0)	6.0	6.0	77.0	44.0
4th		3211	ANDERS PERS	9	MALE OTHER	6.0	(9.0)	9.0	3.0	7.0	(50.0 OCS)	6.0	2.0	5.0	3.0	1.0	2.0	103.0	44.0
5th		3046	LUKE BALDAUF	9	MALE OTHER	5.0	2.0	4.0	4.0	3.0	5.0	10.0	(28.0)	6.0	6.0	2.0	(28.0)	103.0	47.0
6th		3230	HANS NYSTROM	8.2	MALE OTHER	7.0	6.0	6.0	6.0	9.0	(50.0 OCS)	3.0	18.0	3.0	1.0	(50.0 OCS)	1.0	160.0	60.0
7th		3221	JOACHIM LARSSON	8.2	MALE OTHER	(16.0)	11.0	7.0	8.0	2.0	(50.0 OCS)	9.0	6.0	4.0	7.0	3.0	15.0	138.0	72.0
8th		3100	MAVERICK PUTNAM	7.4	MALE U18	3.0	8.0	10.0	13.0	12.0	7.0	15.0	7.0	(37.0)	9.0	(32.0)	7.0	160.0	91.0
9th		2659	IAN MATTHEWS	9	MALE OTHER	13.0	7.0	21.0	5.0	6.0	2.0	(31.0)	11.0	9.0	13.0	8.0	(25.0)	151.0	95.0
10th		3181	TOM PACE	8.2	MALE OTHER	14.0	5.0	8.0	15.0	(30.0)	12.0	18.0	9.0	14.0	5.0	(31.0)	5.0	166.0	105.0
11th		3216	JESPER SCHMIDT	9	MALE OTHER	(20.0)	10.0	16.0	10.0	8.0	(50.0 OCS)	8.0	15.0	17.0	14.0	9.0	8.0	185.0	115.0
12th		3212	CARL HJERTBERG	9	MALE OTHER	27.0	(50.0 DNC)	24.0	17.0	20.0	(50.0 OCS)	2.0	10.0	7.0	4.0	13.0	14.0	238.0	138.0
13th		2357	STEVE GOTTLIEB	9.8	MALE OTHER	11.0	25.0	(31.0)	11.0	15.0	(50.0 OCS)	11.0	5.0	13.0	21.0	19.0	18.0	230.0	149.0
14th		3177	BRITT VIEHMAN	8.2	MALE OTHER	10.0	13.0	11.0	7.0	10.0	16.0	24.0	27.0	(30.0)	(50.0 OCS)	15.0	22.0	235.0	155.0
15th		3247	STUART WARMAN	7.8	MALE OTHER	9.0	(50.0 DSQ)	5.0	9.0	13.0	(50.0 OCS)	20.0	13.0	19.0	36.0	14.0	23.0	261.0	161.0
16th		3237	OSAMU HACHIYA	8.2	MALE OTHER	19.0	17.0	17.0	23.0	(31.0)	8.0	16.0	(33.0)	16.0	20.0	22.0	9.0	231.0	167.0
17th		3052	SIMON JONES	9	MALE OTHER	(50.0 DNS)	(50.0 DNC)	30.0	25.0	34.0	9.0	12.0	17.0	23.0	8.0	7.0	13.0	278.0	178.0
18th		3242	JOE MAROTTI	7.8	MALE OTHER	8.0	19.0	18.0	21.0	17.0	10.0	33.0	20.0	24.0	19.0	(43.0)	(41.0)	273.0	189.0
19th		3205	PHILIP PERS	9	MALE U18	(50.0 RET)	(50.0 DNC)	20.0	33.0	21.0	13.0	7.0	16.0	29.0	15.0	12.0	31.0	297.0	197.0
20th		3235	ALLAN KOCH	8.2	MALE OTHER	15.0	23.0	14.0	19.0	23.0	25.0	22.0	21.0	22.0	(34.0)	18.0	(30.0)	266.0	202.0
21st		3238	KEITH WHISTON	7.8	MALE OTHER	28.0	20.0	26.0	26.0	25.0	14.0	19.0	(35.0)	(34.0)	24.0	11.0	10.0	272.0	203.0
22nd		3096	ANDREE GAUTHIER	7.8	FEMALE OTHER	12.0	24.0	(28.0)	20.0	27.0	(50.0 OCS)	26.0	12.0	20.0	10.0	26.0	27.0	282.0	204.0
23rd		3226	JEROME SAMSON	8.2	MALE OTHER	17.0	22.0	25.0	16.0	22.0	17.0	23.0	24.0	(26.0)	(28.0)	20.0	26.0	266.0	212.0

Rank	Country	SailNo	HelmName	Sail Size	Gender	R1	R2	R3	R4	R5	R6	R7	R8	R9	R10	R11	R12	Total	Nett
24th	 USA	2621	ADRIAN WINKELMAN	7.4	MALE U18	(50.0 OCS)	12.0	13.0	18.0	16.0	22.0	27.0	26.0	(40.0)	27.0	35.0	17.0	303.0	213.0
25th	 SWE	3206	FREDRIK CULLBORN	9	MALE OTHER	23.0	28.0	22.0	22.0	28.0	23.0	30.0	8.0	(46.0)	(37.0)	21.0	11.0	299.0	216.0
26th	 CAN	2978	SIMON RICKARD	8.2	MALE OTHER	26.0	14.0	12.0	12.0	18.0	(50.0 OCS)	14.0	25.0	27.0	(41.0)	36.0	37.0	312.0	221.0
27th	 USA	3225	EDUARDO RODRIGUES	8.2	MALE OTHER	21.0	16.0	15.0	29.0	11.0	15.0	(40.0)	23.0	35.0	(45.0)	40.0	24.0	314.0	229.0
28th	 SWE	3228	ANDERS HAAKER	8.2	MALE OTHER	24.0	21.0	23.0	30.0	26.0	4.0	21.0	22.0	(44.0)	35.0	28.0	(46.0)	324.0	234.0
29th	 USA	1846	RON KERN	8.2	MALE OTHER	(50.0 DNC)	30.0	19.0	24.0	19.0	30.0	45.0	34.0	12.0	(46.0)	24.0	21.0	354.0	258.0
30th	 USA	3044	CODY STEWARD	9	MALE OTHER	22.0	15.0	27.0	(50.0 OCS)	14.0	19.0	29.0	(42.0)	31.0	31.0	38.0	35.0	353.0	261.0
31st	 CAN	2368	ARTEM LAVRYNENKO	9.8	MALE OTHER	31.0	26.0	(50.0 DNF)	(50.0 DNC)	50.0 DNC	50.0 OCS	39.0	19.0	10.0	17.0	10.0	20.0	372.0	272.0
32nd	 SWE	3229	JOHANNA HJERTBERG	8.2	FEMALE OTHER	(50.0 DNC)	(50.0 DNC)	37.0	32.0	35.0	20.0	17.0	31.0	28.0	38.0	29.0	16.0	383.0	283.0
33rd	 SWE	3249	VIDAR NYSTROM	7.4	MALE U18	18.0	18.0	32.0	(50.0 DNC)	(50.0 DNC)	50.0 DNC	13.0	29.0	18.0	16.0	50.0 OCS	43.0	387.0	287.0
34th	 USA	3250	BARBARA BELT	7.4	FEMALE OTHER	25.0	(50.0 DNF)	33.0	31.0	33.0	28.0	37.0	37.0	25.0	22.0	23.0	(40.0)	384.0	294.0
35th	 CAN	1981	BOB SHUTTLE WORTH	9	MALE OTHER	(50.0 DNC)	(50.0 DNC)	50.0 DNC	50.0 DNC	50.0 DNC	50.0 OCS	28.0	4.0	11.0	11.0	4.0	38.0	396.0	296.0
36th	 USA	3207	STEVE JOHNSON	9	MALE OTHER	33.0	(50.0 DNF)	29.0	28.0	24.0	11.0	25.0	(45.0)	45.0	33.0	37.0	42.0	402.0	307.0
37th	 USA	3176	BRYN MULLER	8.2	FEMALE U18	32.0	(50.0 DNC)	35.0	36.0	38.0	21.0	35.0	40.0	32.0	(43.0)	41.0	12.0	415.0	322.0
38th	 SWE	3239	HUGO WIGH	7.8	MALE U18	30.0	(50.0 DNC)	(50.0 DNC)	37.0	37.0	50.0 OCS	32.0	38.0	38.0	25.0	17.0	19.0	423.0	323.0
39th	 USA	3095	BRUCE MATLACK	7.8	MALE 65+	(50.0 RET)	(50.0 DNC)	50.0 DNC	50.0 DNC	50.0 DNC	18.0	36.0	30.0	21.0	26.0	30.0	29.0	440.0	340.0
40th	 SWE	3223	RASMUS PERS	8.2	MALE U18	34.0	(50.0 DNC)	36.0	27.0	29.0	(50.0 OCS)	41.0	39.0	39.0	32.0	33.0	34.0	444.0	344.0
41st	 SWE	3231	AUGUST WIGH	8.2	MALE OTHER	(50.0 DNC)	(50.0 DNC)	34.0	34.0	50.0 DNC	24.0	38.0	32.0	41.0	29.0	27.0	36.0	445.0	345.0
42nd	 CAN	3218	COLIN CAMPBELL	8.2	MALE OTHER	29.0	29.0	38.0	35.0	32.0	31.0	44.0	(46.0)	(47.0)	39.0	45.0	33.0	448.0	355.0
43rd	 SWE	3209	BJORN ULLER	9	MALE OTHER	(50.0 DNC)	(50.0 DNC)	50.0 DNC	50.0 DNC	50.0 DNC	6.0	34.0	41.0	36.0	23.0	42.0	39.0	471.0	371.0
44th	 CAN	3210	JEFF MARTIN	9	MALE OTHER	(50.0 DNC)	27.0	39.0	38.0	36.0	27.0	(46.0)	44.0	43.0	42.0	34.0	45.0	471.0	375.0
45th	 USA	3214	JOSHUA TEMKO	9	MALE OTHER	(50.0 DNC)	(50.0 DNC)	50.0 DNC	50.0 DNC	50.0 DNC	50.0 DNC	50.0 DNC	47.0	8.0	30.0	16.0	32.0	483.0	383.0
46th	 USA	2377	STEVE CALLAWAY	9.8	MALE 65+	(50.0 DNC)	(50.0 DNC)	50.0 DNC	50.0 DNC	50.0 DNC	26.0	42.0	43.0	33.0	40.0	39.0	44.0	517.0	417.0
47th	 CHN	3251	JANE WANG	7.4	FEMALE U18	(50.0 DNC)	(50.0 DNC)	50.0 RET	50.0 RET	50.0 DNC	29.0	43.0	36.0	42.0	44.0	44.0	47.0	535.0	435.0
48th	 USA	3255	BETH WINKLER	7.4	FEMALE 65+	(50.0 DNC)	(50.0 DNC)	50.0 DNC	50.0 DNC	50.0 DNC	50.0 DNC	50.0 DNC	50.0 DNC	50.0 DNC	50.0 DNC	50.0 DNC	50.0 DNC	600.0	500.0
48th	 USA		PETER BONELLO	8.2	MALE OTHER	(50.0 DNC)	(50.0 DNC)	50.0 DNC	50.0 DNC	50.0 DNC	50.0 DNC	50.0 DNC	50.0 DNC	50.0 DNC	50.0 DNC	50.0 DNC	50.0 DNC	600.0	500.0